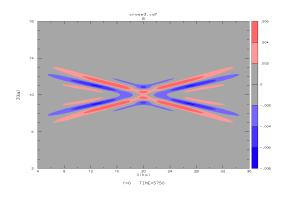
## 2 layer examples

- Internal waves in a tank
  - https://www.youtube.com/watch?v=U2lq8TpLqR4
- Internal waves in the Mediterranean
  - https://www.youtube.com/watch?v=x7GXLJQ2Zn0

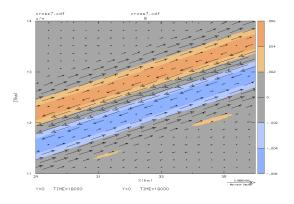
## **Continuously Stratified Examples**

Courses/ATMS 442/ATM 442 2018/Animations

## • St. Andrews Cross



Positive (red) and negative (blue) buoyancy perturbations are plotted in a vertical plane

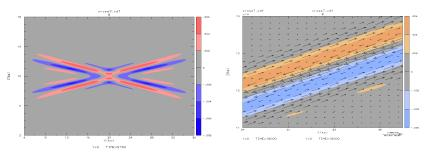


- Warm/cold colors = density/temperature
- Arrows = flow direction
- U and W in phase
- High/low co-located with maximum upward/downward flow

## **Continuously Stratified Examples**

Courses/ATMS 442/ATM 442 2018/Animations

• St. Andrews Cross



- Strange weather (clouds)
- Extreme trapped waves 2 (clouds)
  - Dale Durran
- Internal gravity waves from a squall line